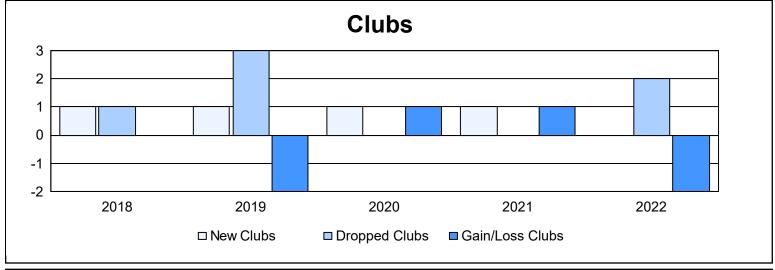
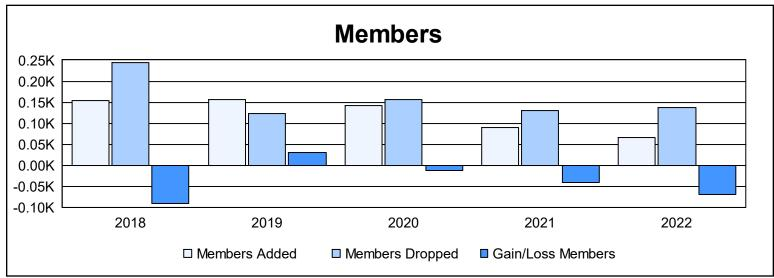
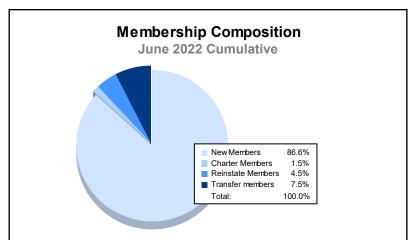
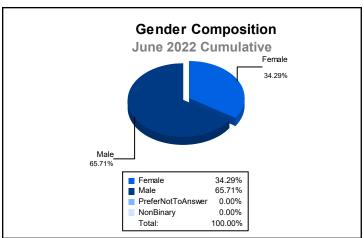
District U 2 As of June 2022 Cumulative

Year	New Clubs	Dropped Clubs	Gain/ Loss Clubs	New Members	Charter Members	Reinstate Members	Transfer Members	Total Member Added	Total Members Dropped	Gain/ Loss Members
2017-2018	1	1	0	119	21	9	4	153	243	-90
2018-2019	1	3	-2	117	22	5	11	155	124	31
2019-2020	1	0	1	89	22	29	3	143	156	-13
2020-2021	1	0	1	64	20	3	2	89	129	-40
2021-2022	0	2	-2	58	1	3	5	67	136	-69
Average	1	1	0	89	17	10	5	121	158	-36









MBR0065 Page 2 of 2 9/12/2022 2:34:03PM